



datasheet

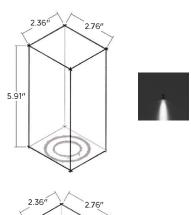
Brick is a wall-mounted, graphic light that highlights outdoor areas essential for public and private life. It is available with a single beam or both an up and down beam, as well as a light strip on the front of the fixture as a marking element. Brick 1 is the single beam version with 3 optics options and 5 standard finishes.

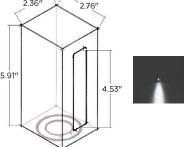
TECHNICAL DATA

Wattage / Input	2.2W (+ 1W Brick 1F with front light)			
Power Supply	Remote, not included. Consult Factory			
Construction	Body: Anticorodal Aluminum			
	(Anodizing Treatment up to 18 Micron)			
	Lens: Extra Clear Tempered Glass			
	Front Lens: Polished White Milk PMMA (Acrylic)			
	Fixing Bracket/Screws: Stainless Steel			
	Cable Length: 1.64'			
ССТ	3000K, 4000K			
Delivered Lumens	214 lm (Brick 1 - 3000K)			
	214 + 102 lm (Brick 1F - 3000K)			
Efficacy	93.7 lm/W (Brick 1 - 3000K)			
	93.7 + 102 lm/W (Brick 1F - 3000K)			
Optics	3 Standard, See Below			
Finishes	5 Standard, See Below			
Fixture Dimensions	2.76" x 2.36" x 5.91" h			
	(opening on Brick 1F - 4.53" h)			
Color Consistency	<3-Step MacAdam			
IP Rating	IP65			
Impact Resistance	IK07			



Fixture Dimensions





ORDERING INFORMATION

Example: LM02.100107.US.02.MD.BP. Power supplies ordered separately.

Model No.	Finish	Optic	ССТ	Front CCT
LM02.100106.US (Brick 1)	01 - White	SP - 10-15°	BP - 3000K	RE - Red
LM02.100107.US (Brick 1F)	02 - Black	MD - 20-35°	BF - 4000K	GR - Green
	03 - Gray	FL - 40-55°		BL - Blue
	04 - Cor-ten			NOTE: Front
	11 - Anthracite			light on Brick 1F model only
				-

Job Name/Date:

Fixture Type Designation:

P: 908-996-7710 F: 908-996-7042







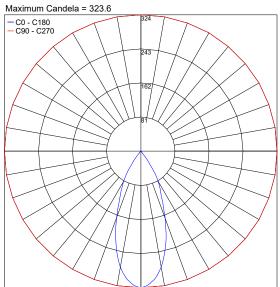
datasheet

SUGGESTED POWER SUPPLIES

Consult Factory

PHOTOMETRIC DATA

Note: All photometric data is 3000K



PHOTOMETRIC FILENAME : BRICK 1 LM02.100106.XX.FL.BP.IES

Job Name/Date:

Fixture Type Designation: