C1-MINI-HLC

C1-mini-HLC is an LED spotlight for installation on magnetic track, suitable for showcase lighting in museum and retail settings. It is 360° rotatable, 90° swivelling and is available with a variety of optics, 5 color temperatures and 2 standard finishes.

TECHNICAL DATA

Wattage / Input	1W, 2W (12VDC)				
Power Supply	Remote - See Magnetic Track Sheet				
Dimming	On Board with Dimming Pen (included)				
	Uses Dimming Pen for Individual Dimming				
Construction	Body: Anodized Aluminum				
ССТ	2700K, 3000K, 3500K, 4000K, 5700K				
CRI	>90				
Delivered Lumens	60 lm (1W, 3000K, 30°)				
	110 lm (2W, 3000K, 30°)				
Efficacy	60 lm/W (1W, 3000K, 30°)				
	55 lm/W (2W, 3000K, 30°)				
Optics	8 Standard				
	15° Glass Lens – Aspherical w/ Light Diffusion Foil				
Finishes	2 Standard, See Below				
Fixture Dimensions	Ø0.65" x 1.69"				
Lumen Maintenance	L80, B10 >50,000hrs				
IP Rating	IP20				

NOTE: Track to be ordered separately

ORDERING INFORMATION

Example: C1-MINI-HLC-10-40-18-GO. Accessories / Power Supplies ordered separately.

C1-MINI-HLC	-	-	-	-
Model No.	Wattage	ССТ	Optics	Finish
C1-MINI-HLC	10 - 1W	27 - 2700K	08 - 8°	SW - Anondized Black
(A400008)	20 - 2W	30 - 3000K	15 - 15° *	SI - Silver
		35 - 3500K	18 - 18°	Custom RAL (min. 10)
		40 - 4000K	26 - 26°	CH - Champagne
		57 - 5700K	30 - 30°	HA - Hard Anodized
			45 - 45°	GO - Gold
			80 - 80°	RAL - Custom RAL
			47 - 47°+25°	
			40 - 40°+10°	

* GLASS LENS - ASPHERICAL WITH LIGHT DIFFUSION FOIL, SEE ACCESSORIES PAGE

Job Name/Date:

Fixture Type Designation:

sales@designplan.com	

www.designplan.com

7 [

designplan@

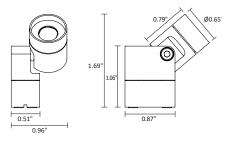
datasheet

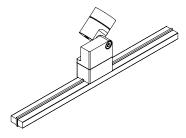




The dimming sensor is located at the cable entry in the lamp base. See more page 2.

Fixture Dimensions





C1-MINI-HLC

datasheet

ACCESSORIES - OPTIONAL



Honeycomb Grid A000601



Anti-Glare Tube A300003 - ______ SI - silver SW - black CH - champagne (min. 10) HA - hard anodized (min. 10) GO - gold (min. 10) RAL - custom RAL (min. 10)





designplan

Snoot A300005 - ___ SI - silver SW - black CH - champagne (min. 10) HA - hard anodized (min. 10) GO - gold (min. 10) RAL - custom RAL (min. 10)



*15° Glass Lens A000500-S Aspherical with Light Diffusion Foil and Lens Holder



Barn Door A300007 - ___ SI - silver SW - black RAL - custom RAL (min. 10)



Zoom Optic (9°-33°) A300138 - ____ SI - silver SW - black CH - champagne (min. 10) HA - hard anodized (min. 10) GO - gold (min. 10) See separate sheet for Magnetic Track. Consult factory for Remote Power Supply for Magnetic Track.

DIMMING

Place the dimming pen in the sensor area. As soon as the green feedback LED lights up at the cable entry, the sensor is activated and the spotlight is dimmed. The dimming process stops by removing the pen. When the dimming pen is attached again, the dimming direction is changed. Your set dimming is automatically saved after approx. 5 - 10 seconds. The dimming range is flicker-free adjustable from 100% to 10% in 256 steps. The spotlight is set to 100% at initial start-up.



Dimming Pen included

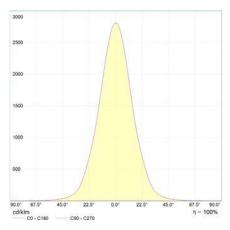
Job Name/Date:

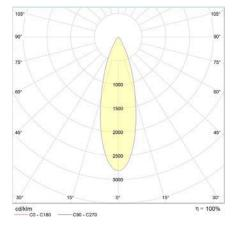
Fixture Type Designation:

sales@designplan.com www.designplan.com **79 Trenton Avenue, Frenchtown NJ 08825** © Copyright 2021 Designplan Lighting, Inc. Published: April 9, 2025 P: 908-996-7710 F: 908-996-7042 2 of 3

PHOTOMETRIC DATA

for light color 3000K // standard lens 30° // color rendering index typ. 97, R9 > 90, R12 > 90 // color variation \leq 3 SDCM







Job Name/Date:

Fixture Type Designation:

sales@designplan.com www.designplan.com **79 Trenton Avenue, Frenchtown NJ 08825** © Copyright 2021 Designplan Lighting, Inc. Published: April 9, 2025 P: 908-996-7710 F: 908-996-7042 3 of 3