



datasheet

Nine is a minimalist lighting solution that offers linear spread upper and diffused lower light emissions. Small details such as no power cord maintain the minimalistic idea without sacrificing function in the field. It is available in 4 or 8 foot lengths with multiple color temperature and finish options.

TECHNICAL DATA

Wattage / Input	72W (4 ft), 96W (6 ft), 144W (8 ft) (120-277VAC - 347VAC available)				
Power Supply	Integral (0-10V Dimming)				
Construction	Body: Extruded Aluminum Mounting: Aircraft Cable				
ССТ	2700K, 3000K, 3500K, 4000K				
CRI	>90				
Delivered Lumens	Up - 1848 lm, Down - 1866 lm (4 ft, 3000K)				
Efficacy	Up: 25.6 lm/W, Down: 25.9 lm/W				
Optics	Up: Linear Spread, Down: Diffuse				
Finishes	4 Standard, See Below.				
Fixture Dimensions	See page 2.				
LED Source	Mid-Power LEDs				
IP Rating	IP20				





MADE IN THE U.S.A.

Fixture Dimensions See Drawing on page 2.

Up and Down dim together (Separate Dimming on request) EXCEPT 8 ft. version, add suffix

-DI for separate dimming

ORDERING INFORMATION

Example: D90-L-4-30-P-10-C-SW.

D90-L	-	-	- P	-	_	-
Model No.	Length	ССТ	Body	Finish	Driver	Canopy
D90-L	4 - 4 foot 6 - 6 foot	27 - 2700K 30 - 3000K	P - Pendant	02 - Black Suede 18 - Textured Bronze	C - 120-277VAC, 0-10V Dimming	RC - Recessed* SC - Surface*
	8 - 8 foot Addition for 6- or 8-foot version must be added.	35 - 3500K 40 - 4000K		TS - Silver 11 - White Suede 99 - Custom	2 - 347VAC, 0-10V Dimming NOTE: 8 foot fixture suitable for UP/DOWN dimming together or separate as standard. For separate dimming, add suffix -DI to the end of the model number. (Not available on 4 or 6 foot fixture)	RW - Recessed, White SW - Surface, White AS - Surface Acoustical Tile* AW - Surface Acoustical Tile, White * Same finish as fixture - Other color on request -

Fixture Type Designation:

NOTE: AS & AW utilize a rosette mounting pattern to allow direct mounting to a junction box that will hold a minimum of 50 lbs.

Job Name/Date:

sales@designplan.com

www.designplan.com

P: 908-996-7710 © Copyright 2019 Designplan Lighting, Inc. F: 908-996-7042

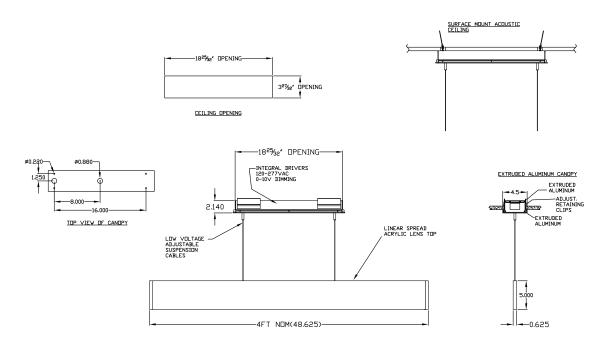




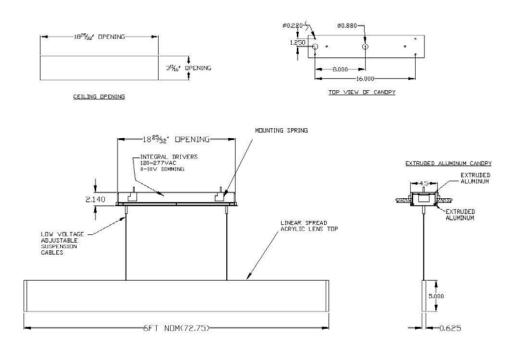
datasheet

FIXTURE DIMENSIONS

4 foot version



6 foot version



Job Name/Date:

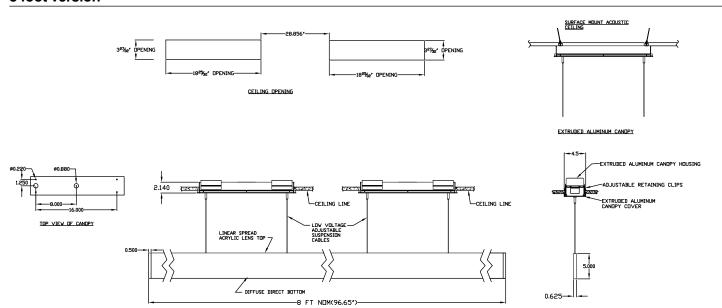
Fixture Type Designation:



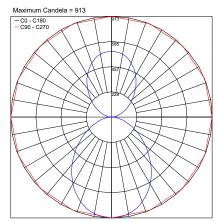


datasheet

8 foot version



PHOTOMETRIC DATA - Note: all Photometry is 3000K



ACCESSORIES - CONNECTORS for Continuous Run

Connectors Example: D90-C18021101

D90	- C180	2		01
Model No.	Туре	# of Ends	Finish	Option
D90	C180 - 180° Connector	2 - 2 Ends	02 - Black Suede	01 - None
			18 - Textured Bronze	
			TS - Silver	
			11 - White Suede	
			99 - Custom	

Job Name/Date: Fixture Type Designation:

P: 908-996-7710 F: 908-996-7042