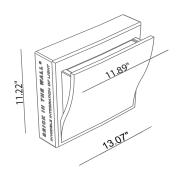



datasheet





Wall Cut-Out: 13.43" x 11.42" Fixture Dimensions





blends effortlessly into traditional and contemporary interiors. It is available in 2 color temperatures as standard and features paintable plaster to easily match your interior walls.

Wave S is a recessed wall fixture that is made of CALCYT® plaster that

TECHNICAL DATA

Wattage / Input	7W (250mA)	
Power Supply	Remote, not included. See page 2.	
Construction	Body: CALCYT® Plaster Lens: Clear Acrylic	
ССТ	2700K, 3000K 2200K, 4000K available on request	
CRI	>90	
Optics	Fixed	
Finishes	Paintable Plaster	
Cut-Out Dimensions	13.43" x 11.42"	
Fixture Dimensions	13.07" I x 2.76" w x 11.22" h	
LED Source	600 lm LED	
Color Consistency	2-Step MacAdam	
IP Rating	IP20	

ORDERING INFORMATION

Example: 320 29 100. Accessories / Power Supplies ordered separately.

Model No.	Description
320 29 000 - 2700K	600 lm LED, Remote Driver 250mA
320 29 100 - 3000K	600 lm LED, Remote Driver 250mA

Job Name/Date: Fixture Type Designation:

P: 908-996-7710 F: 908-996-7042





datasheet

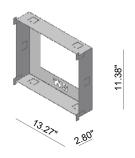
SUGGESTED POWER SUPPLIES

250mA - for 2700K and 3000K versions

Part Number	Description	Input/Output	# of Fixtures
PPLT00466-P	0-10V Dimming to 1.0%	120-277VAC to 250mA, 10W, Class 2	1-1
PPLT00290	Leading / Trailing Edge Dimming to 10% (120V only)	120-277VAC to 250mA, 16W, Class 2	1-1
PPLT00465-P	0-10V Dimming to 1.0%	120-277VAC to 250mA, 20W, Class 2	1-1
PPLT00480-P	0-10V Dimming to 1.0%	120-277VAC to 250mA, 30W, Class 2	1-1
PPLT00309-P	0-10V Dimming to 0.1%	120-277VAC to 250mA, 50W, Class 2	1-1

For other power supply options consult factory.

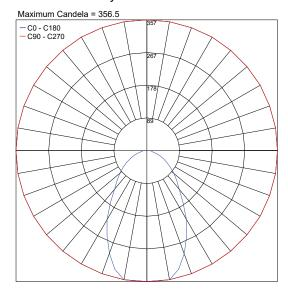
REQUIRED ACCESSORIES - Installation



720 01 000Outer Casing

PHOTOMETRIC DATA

Note all Photometry is 3000K



Job Name/Date:

Fixture Type Designation: