I-LANTERN (Pole)


I-Lantern is an IP65-rated luminaire that can be used as a bollard, a garden lamp, wall-mounted or pole-mounted. The i-Lantern pole-mounted version has a height of 78.7" and comes in 2 wattages. I-Lantern pole-mounted is suitable for outdoor installation such as driveways or gardens and can be controlled via Bluetooth. Dark Sky compliant for output below 80°.

TECHNICAL DATA

LED Wattage / Total	10W LED, 12.5W total	
	24W LED, 26W total	
Power Supply	Integral 120-277VAC - 0-10V Dimming	
Construction	Body: Die-Cast and Extruded Aluminum	
	Lens: Opal Polycarbonate	
ССТ	3000K	
BUG Rating	B0-U0-G0	
CRI	>90	
Delivered Lumens	600 lm (12.5W - 3000K)	
	1170 lm (24W - 3000K)	
	Dark Sky compliant, output below 80°	
Efficacy	48 lm/W (12.5W - 3000K)	
	45 lm/W (24W - 3000K)	
Optics	Diffused	
Finishes	4 Standard, See Below	
Fixture Dimensions	5.91" x 5.91" x 78.9" h	
Lumen Maintenance	L70 >50,000hrs (Ta 40°C)	
Color Consistency	3-Step MacAdam	
IP Rating	IP65	
Impact Resistance	IK08	

designplan®

datasheet



Fixture Dimensions



ORDERING INFORMATION

Example: LN70200DHB10V.US. Accessories ordered separately.

		US
Model No.	Finish	
LN70200DHB10 - 12.5W version	L - Graphite	US
LN71200DHB10 - 26W version	V - Oxide	
	U - White	
	G - Black	

Job Name/Date:

Fixture Type Designation:

I-LANTERN (Pole)



datasheet

ACCESSORIES - Installation



LN00ALN Root Mounting Plate Assembly For use when mounting in soil

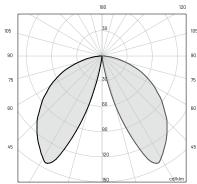


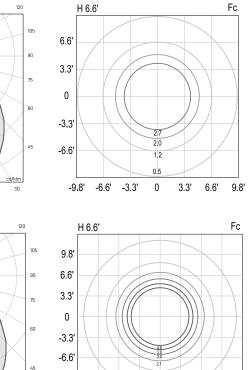
LN00ALN.01P Anchor Bolt Assembly For use with concrete footing

PHOTOMETRIC DATA

Note: All photometric data is 3000K

10W





-9.8'

24W

-13.1' -9.8' -6.6' -3.3' 0

sales@designplan.com

www.designplan.com

Job Name/Date:

3.3' 6.6' 9.8' 13.1'

Fixture Type Designation: