PLANK

Plank is an elegant lighting solution designed for the minimalist. With a 0.625" body and wooden side panels, Plank offers linear spread upper emission and diffused lower. It has adjustable integral 120-277VAC, 0-10V dimming drivers which make for easy integration into office, residential and commercial environments.

TECHNICAL DATA

Wattage / Input	72W (4 ft), 144W (8 ft) (120-277VAC - 347VAC available)	
Power Supply	Integral (0-10V Dimming)	
Construction	Body: Extruded Aluminum Side Panels: Wood - available white oak, maple, cherry or walnut (contact factory for wood options) Mounting: Aircraft Cable	
ССТ	2700K, 3000K, 3500K, 4000K	
CRI	>90	
Delivered Lumens	Up - 1848 lm, Down - 1866 lm (4 ft, 3000K)	
Efficacy	Up: 25.6 lm/W, Down: 25.9 lm/W	
Optics	Up: Linear Spread, Down: Diffuse	
Finishes	4 Standard, See Below.	
Fixture Dimensions	See page 2.	
IP Rating	IP20	



designplan

White Oak Maple Cherry Walnut

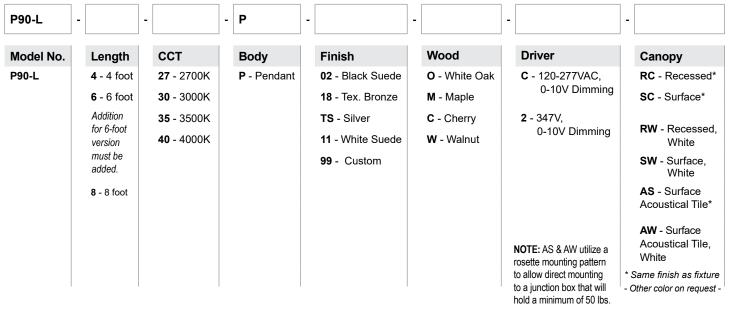
Please note: Wood grain and colors may vary.

MADE IN THE U.S.A.

Fixture Dimensions See Chart and Drawing on page 2.

ORDERING INFORMATION

Example: P90-L-6-30-P-10-M-C-SW.



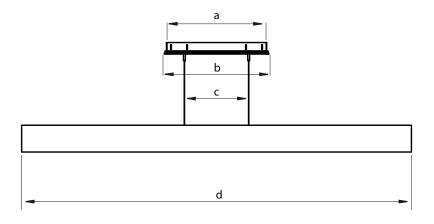
Job Name/Date:

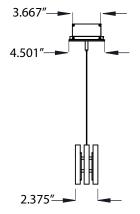
Fixture Type Designation:

PLANK

designplan[®] datasheet

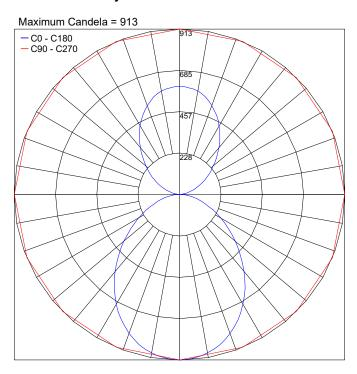
FIXTURE DIMENSIONS





Dimensions	4 Ft.	6 Ft.
а	18.7"	18.7"
b	19.5"	19.5"
С	16"	12"
d	48.7"	72.7"

PHOTOMETRIC DATA Note all Photometry is 3000K



Job Name/Date:

Fixture Type Designation:

sales@designplan.com www.designplan.com **79 Trenton Avenue, Frenchtown NJ 08825** © Copyright 2019 Designplan Lighting, Inc. Published: September 30, 2021 P: 908-996-7710 F: 908-996-7042 2 of 2