ALTOPIANO 3.3

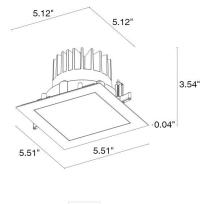
Altopiano is a family of compact, recessed outdoor downlights available in 3 sizes, round or square, perfectly suitable for hospitality and residential sectors, as well as steam rooms, NOT saunas. Available in static white, as well as RGBW mixing and Dim to Warm. Altopiano 3.3 is the 5.5" square, RGBW version. PWM controller by others.


TECHNICAL DATA

| Wattage / Input | 20W (24VDC) | | | |
|--------------------|---|--|--|--|
| Power Supply | Remote, not included. See page 2. | | | |
| Construction | Body: Thermally Conductive Technopolymer Trim: Stainless Steel Lens: Diffuse or Extra-clear Glass Cable Length: 1.64' standard | | | |
| Ceiling Thickness | Works with ceilings 1/8" to 1" thick. For ceilings 3/64" to 5/64" thick, use spring clips | | | |
| ССТ | RGBW | | | |
| CRI | | | | |
| Delivered Lumens | 804 lm: (R) 124 lm, (G) 303 lm, (B) 41 lm, (W) 336 lm (3000K, 24°) | | | |
| Efficacy | 40.2 lm/W (3000K, 24°) | | | |
| Optics | 6 Standard (see below) | | | |
| Finishes | 5 Standard, Custom RAL on request | | | |
| Fixture Dimensions | 5.51" x 5.51" x 3.54" h | | | |
| Cut-out Size | 5.12" x 5.12" | | | |
| Fixture Weight | 1.76 lbs | | | |
| LED Source | 3 High Intensity Power LED | | | |
| Lumen Maintenance | 60,000 hrs L90, B10 (Ta 25°C) | | | |
| Color Consistency | — | | | |
| Operating Temp. | -4°F to +113°F | | | |
| IP Rating | IP66 | | | |
| IK Rating | IK07 | | | |
| | | | | |

datasheet

Fixture Dimensions





ORDERING INFORMATION

Example: AP3300000170KF. Accessories / Power Supplies ordered separately.

| AP3300 | 00 | | 7 | | |
|---------|-----------------|---|-----------------|-----------------------|---------------------------|
| Model # | Control System | Accessories | ССТ | Optics | Finish |
| AP3300 | 00 - PWM | 00 - None | 7 - RGBW | 0S - 16° | H - Anthracite |
| | | 01 - Honeycomb | | OM - 24° | T - Cor-ten |
| | | Honeycomb Louvre | | 0L - 39° | F - Gray |
| | | not available on 0D (Diffuse) or 0W (14°x65°) | | 0K - 50° | E - White |
| | | | | 0W - 14° x 65° | 7 - Primer |
| | | | | 0D - Diffuse | C - Custom RAL |
| | | | | | (consult factory for "C") |

Job Name/Date:

Fixture Type Designation:

designplan®

ALTOPIANO 3.3

designplan®

datasheet

SUGGESTED POWER SUPPLIES

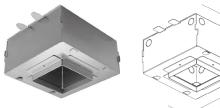
24VDC

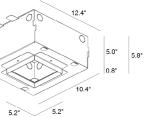
| Part Number | Description | Input/Output | # of Fixtures |
|-------------|-------------|-----------------------------------|---------------|
| PPLT00567 | Non-Dim | 120-277VAC to 24VDC, 36W, Class 2 | 1-1 |
| PPLT00586 | Non-Dim | 120-277VAC to 24VDC, 40W, Class 2 | 1-1 |
| PPLT00158 | Non-Dim | 120VAC to 24VDC, 100W, Class 2 | 1-4 |

For other power supply options consult factory.

ACCESSORIES

Installation







WGA03 Retaining Spring Clip Use for ceilings 1/8" min. to 3/8" max. thick

ACCESSORIES Anti-Glare



Honeycomb Louvre Built into the fixture The honeycomb louvre can be provided on all fixed optics except for diffuse and elliptical optics

WCA20 5.2 Outer Casing For solid ceilings (concrete) Consult factory for regular ceilings

Various



PHOTOMETRIC DATA See IES Files

Job Name/Date:

Fixture Type Designation: