LAMBDA ATHENA

Lambda Athena is a minimalist lighting solution, using the Lutron Athena Wireless Node, that offers linear spread upper and diffused lower light emissions. Small details such as no power cord maintain the minimalistic idea without sacrificing function in the field. It is available in various lengths with multiple color temperature and finish options.

TECHNICAL DATA

Wattage / Input	72W (4 ft) (120-277VAC)
Power Supply	Integral (0-10V Dimming)
Construction	Body: Extruded Aluminum Mounting: Aircraft Cable
ССТ	2700K, 3000K, 3500K, 4000K
CRI	>90
Delivered Lumens	Up - 2254 lm, Down - 1692 lm (4 ft, 3000K)
Efficacy	Up: 25.6 lm/W, Down: 25.9 lm/W
Optics	Up: Linear Spread, Down: Diffuse
Finishes	4 Standard, See Below.
Fixture Dimensions	4.04" x 6.15" See page 2.
LED Source	Mid-Power LEDs
IP Rating	IP20



datasheet

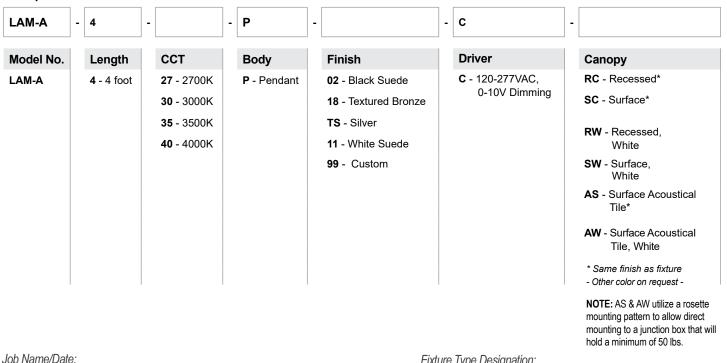


MADE IN THE U.S.A.

Fixture Dimensions See Drawing on page 2.

ORDERING INFORMATION

Example: LAM-A-4-30-P-10-C-SC.



Fixture Type Designation:

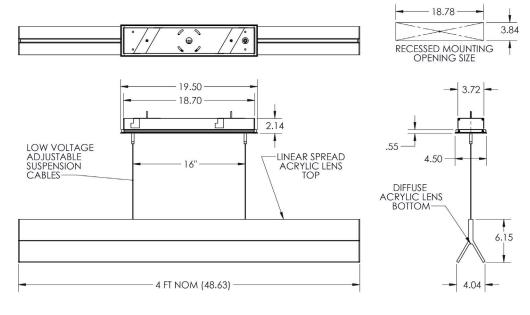
LAMBDA ATHENA

datasheet

designplan

FIXTURE DIMENSIONS

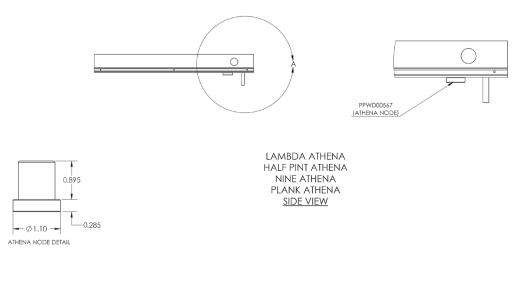
4 foot version



NOTES:

1. CANOPY CAN BE RECESSED IN THE CEILING OR SURFACE MOUNTED OVER J-BOX CAPABLE OF SUPPORTING MIN. 50 LB

ATHENA NODE PLACEMENT



Job Name/Date:

Fixture Type Designation:

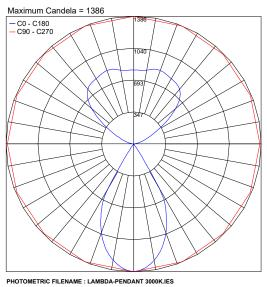
sales@designplan.com www.designplan.com **79 Trenton Avenue, Frenchtown NJ 08825** © Copyright 2019 Designplan Lighting, Inc. Published: May 11, 2023 P: 908-996-7710 F: 908-996-7042 2 of 3





PHOTOMETRIC DATA

Note: all photmetry is 3000K



Job Name/Date:

Fixture Type Designation:

sales@designplan.com www.designplan.com

79 Trenton Avenue, Frenchtown NJ 08825 © Copyright 2019 Designplan Lighting, Inc. Published: May 11, 2023

P: 908-996-7710 F: 908-996-7042 3 of 3