



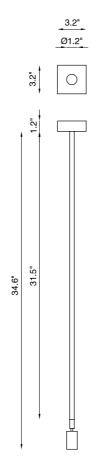




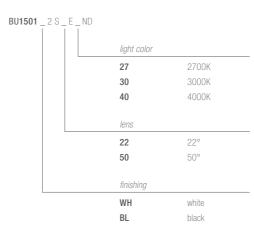


M1 is a suspended indoor luminaire installable on ceiling: it is composed by a pole which scatters light in a direct and punctual manner. It is also provided by a projector adjustable up to 360°, which allows to redirect the luminescent beam towards the single details within the space. A suspended lamp of minimal design and emanating a spot light, available with different lens. For the model installable on ceilings, it is possible to choose between two versions: one with a case including the driver and one with a minimal lowered case with remote driver installation.





## CODE COMPOSITION



example of code composition  $\,$  BU1501 BL 2 S 22 E 30 ND  $\,$ 


## TECHNICAL FEATURES

TECHNICAL FEATURES	
Code	BU <b>1501</b> XX (fig. A)
Туре	Projector ± 360° / ± 90°
	<b>▲</b> 🕏 対
Material	Aluminum
Finishing	White I Black
Weight	1.65 lbs
Mounting	Ceiling
IP rating	IP40
Control gear	Constant current electronic driver on board (included)
Lamp type	LED 500 mA
	<b>ā</b> Ū
Lamp wattage	1 x 6W
Luminous efficacy	520 lm - 3000K
Light distribution	Beam 22° Beam 50° (on request)
Fitting	- (off request)
Light color	White 3000K
Light color	White 2700K   4000K (on request)
Voltage connection	xxx · 50/60Hz
CRI	>90
Emergency	On request

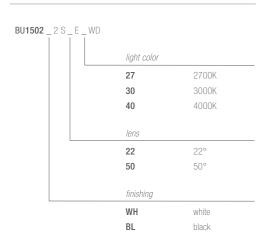
On request available dimmable PUSH or DALI, remote installation.

M1

**Indoor** Surface stand alone



## CODE COMPOSITION



example of code composition BU1502 BL 2 S 22 E 30 WD

## TECHNICAL FEATURES

Emergency

LECHNICAL FEATURES	
Code	BU1502 XX (fig. B)
Туре	Projector ± 360° / ± 90°
Material	Aluminum
Finishing	White I Black
Weight	1.65 lbs
Mounting	Ceiling
IP rating	IP40
Ocalulacia	Constant aureant algebrasia dei un remata installation (set included)
Control gear	Constant current electronic driver, remote installation (not included)
Cut out for plasterboard	-
Lamp type	LED 500 mA
	a∏b Vf: 11 VDC
Lamp wattage	1 x 6W
Luminous efficacy	520 lm - 3000K
Light distribution	Beam 22° Beam 50° (on request)
Fitting	-
Light color	White 3000K White 2700K   4000K (on request)
Voltage connection	xxx · 50/60Hz
CRI	>90

On request

On request available dimmable PUSH or DALI, remote installation.

