

A double projector for a light which perfectly mingles with the space it is installed in: X2, an indoor luminaire installable on ceilings or walls, is available with white, black or rose gold or champagne finishings and interchangeable lens. X2 is a punctual, definite and performing light. The high-performance projectors of minimal design are conceived for having the lowest visual effect and provided with an adjustable arm which can be inclined up to 360° both horizontally and vertically, allowing a wide range of luminescent settings.




## Indoor Surface stand alone

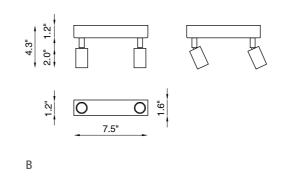
#### TECHNICAL FEATURES

Code	BU1202 XX (fig. A)
Туре	Projector $\pm$ 360° / $\pm$ 90°
Material	Aluminum
Finishing	White   Black   Champagne   Rose Gold
Weight	1.3 lbs
Mounting	Wall and ceiling
IP rating	IP40
Control gear	Constant current electronic driver, remote installation (not included)
Lamp type	LED 500 mA
	≢⊡Þ Vf: 2 x 11 VDC
Leave welle ee	2 x 6W
Lamp wattage	ZXUW
Lamp wattage Luminous efficacy	2 x 520 lm - 3000K
	2.000
Luminous efficacy	2 x 520 lm - 3000K Beam 22°
Luminous efficacy Light distribution	2 x 520 lm - 3000K Beam 22°
Luminous efficacy Light distribution Fitting	2 x 520 lm - 3000K Beam 22° Beam 50° (on request) - White 3000K
Luminous efficacy Light distribution Fitting Light color	2 x 520 lm - 3000K Beam 22° Beam 50° (on request) - White 3000K White 2700K I 4000K (on request)
Luminous efficacy Light distribution Fitting Light color Voltage connection	2 x 520 lm - 3000K Beam 22° Beam 50° (on request) - White 3000K White 2700K I 4000K (on request) By driver (optional)
Luminous efficacy Light distribution Fitting Light color Voltage connection CRI	2 x 520 lm - 3000K Beam 22° Beam 50° (on request) - White 3000K White 2700K I 4000K (on request) By driver (optional) >90

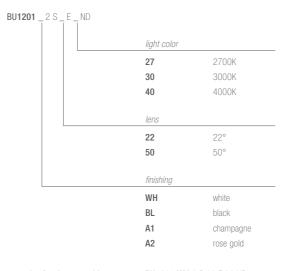


# Indoor Surface stand alone





### CODE COMPOSITION



example of code composition

BU1201 WH 2 S 22 E 30 ND

## Indoor Surface stand alone

### TECHNICAL FEATURES

Code	BU1201 XX (fig. B)
Туре	Projector $\pm$ 360° / $\pm$ 90°
Material	Aluminum
Finishing	White   Black   Champagne   Rose Gold
Weight	1.3 lbs
Mounting	Wall and ceiling
IP rating	IP40
Control gear	Constant current electronic driver on board (included)
Lamp type	LED 500 mA
	∎D)
Lamp wattage	2 x 6W
Luminous efficacy	2 x 520 lm - 3000K
Light distribution	Beam 22° Beam 50° (on request)
Fitting	-
Light color	White 3000K
Light bolo	White 2700K I 4000K (on request)
Voltage connection	XXX · 50/60Hz
CRI	>90
Emergency	On request
Note	On request available dimmable PUSH or DALI, remote installation.
	Black tige and box for X2 champagne and rose gold.