

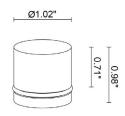
datasheet

Goccia is a family of outdoor in-grade step lights that are ideal for accent and pathway guidance lighting. They are available in round or square versions, 3 sizes, static white or RGB, and that can be installed flush with the surface using an outer casing, or wall mounted. Goccia 1.4 is the \emptyset 1.0" round, static white version. (Not suitable for use in immersion in swimming pools or fountains).

Intertek



Fixture Dimensions



TECHNICAL DATA

| 1.5W (24VDC) | |
|--|--|
| Remote, not included. See page 2. | |
| Body: Polyurethane Resin | |
| Cable Length: 4.92' standard (16.4" available) | |
| 2200K, 2700K, 3000K, 4000K | |
| >80 | |
| B0-U2-G0 (3000K) | |
| 15 lm (3000K) | |
| 10 lm/W (3000K) | |
| Diffuse | |
| Ø1.02" x 0.98" h | |
| 0.13 lbs | |
| 1 Mid-power LED | |
| L80, B10 >60,000 hrs (Ta 25°C) | |
| 3-Step MacAdam | |
| -20°C to +45°C | |
| IP65, IP68 | |
| IK10 | |
| Yes | |
| | |

ORDERING INFORMATION

Example: GA14000000N0DR or GA14000000N0DR-1. Accessories / Power Supplies ordered separately.

| GA1400 | 0000 | | 0D | R | |
|-----------|------|--|---------------------|------------------|-------------------------------------|
| Model No. | | CCT | Optics | Finish | Cable Length |
| GA1400 | 0000 | N - 2200K F - 2700K 5 - 3000K 9 - 4000K | 0D - Diffuse | R - Resin | 4.92' standard 1 - 16.40' |

Job Name/Date: Fixture Type Designation:

P: 908-996-7710 F: 908-996-7042



datasheet

SUGGESTED POWER SUPPLIES

24VDC - For use as in-grade uplights

| Part Number | Description | Input/Output | # of Fixtures |
|-------------|---|---|---------------|
| PPLT00149 | Non-Dim | 120VAC to 24VDC, 10W, Class 2, IP65 | 1-5 |
| PPLT00632 | 0-10V Dimming (Dim to Off) | 120-277VAC to 24VDC, 12W, Class 2 | 1-6 |
| PPLT00690 | ELV / TRIAC & 0-10V Dimming | 120-277VAC to 24VDC, 40W, Class 2, IP67 | 1-21 |
| PPLT00543 | 0-10V Dimming to 15% (-40°C / -40°F cold weather start) | 120-277VAC to 24VDC, 100W, Class 2 | 7-53 |

Suggested Lutron Compatible

| Part Number | Option | Lutron SKU | Dim Range | Description | Input/Output | # of Fixtures |
|----------------|----------------|---------------|--------------|--|-----------------------------------|---------------|
| PPLT00273 | L3DAE / L3DA3W | L3DA | 100%-1% | Hi-Lume™ 1% EcoSystem™ or 1% 3-Wire LED Driver | 120-277VAC to 24VDC, 40W, Class 2 | 1-21 |
| PPLT00530 | L3DAE / L3DA3W | L3DA | 100%-1% | Hi-Lume™ 1% EcoSystem™ or 1% 3-Wire LED Driver | 120-277VAC to 24VDC, 96W, Class 2 | 1-51 |

SUGGESTED POWER SUPPLIES

24VDC - For use in fountains and swimming pools

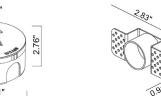
| Part Number | Description | Input/Output | # of Fixtures |
|---------------|---|--|---------------|
| FPV-100110024 | ELV / TRIAC & 0-10V Dimming (100 to 0%) | 120-277VAC to 24VDC, 96W, Class 2, NEMA 4 | 1-51 |
| FPV-100000024 | Non-Dim | 120-277VAC to 24VDC, 100W, Class 2, NEMA 4 | 1-53 |
| FPV-100100024 | 0-10V Dimming (2 channels) | 120-277VAC to 24VDC, 26W, Class 2, IP66 | 1-106 |

For other power supply options consult factory.

ACCESSORIES - Installation





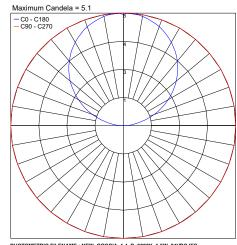


WCA09 Outer Casing For in-grade use

WCA25 Outer Casing For Plasterboard

PHOTOMETRIC DATA

Note: All photometry is 3000K



PHOTOMETRIC FILENAME : NEW_GOCCIA_1.4_D_3000K_1.5W_24VDC.IES

Job Name/Date: Fixture Type Designation:

P: 908-996-7710