



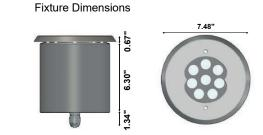
datasheet

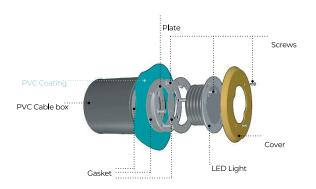
SQUID is an IP68-rated, high performance, circular LED luminaire suitable for installation in residential swimming pools with vinyl, tiles or mosaic coating. It has a stainless steel flange, and comes in static white, tunable white or RGBW with 6 cover colors, and a 5 year warranty.

TECHNICAL DATA

Wattage 20W Power Supply Remote Fountain/Pool Approved 24VDC Power Supply, not included. See page 2. Construction Body: Techopolymer Lens: CCT 3000K, 4000K, 5000K Tunable White (2700K-4600K), RGBW CRI 80 Delivered Lumens 2200 lm (120°, 3000K) Efficacy 110 lm/W (120°, 3000K) Optics 120°, 60°x10° Finishes Stainless Steel, Corian Fixture Dimensions Ø7.48" x 8.31" h Cutout Dimensions 11.61" x 4.92" Fixture Weight 7.28 lbs LED Source 8 SMD 3535 SHINEON (static white) Working Temp -20° / +50° IP Rating IP68 Warranty 5 Years	I E O I I I I I I I I I I I I I I I I I					
Power Supply Power Supply, not included. See page 2. Construction Body: Techopolymer Lens: 3000K, 4000K, 5000K Tunable White (2700K-4600K), RGBW CRI 80 Delivered Lumens 2200 lm (120°, 3000K) Efficacy 110 lm/W (120°, 3000K) Optics 120°, 60°x10° Finishes Stainless Steel, Corian Fixture Dimensions Ø7.48" x 8.31" h Cutout Dimensions 11.61" x 4.92" Fixture Weight 7.28 lbs LED Source 8 SMD 3535 SHINEON (static white) Working Temp -20° / +50° IP Rating IP68	Wattage	20W				
Lens: 3000K, 4000K, 5000K Tunable White (2700K-4600K), RGBW CRI 80 Delivered Lumens 2200 lm (120°, 3000K) Efficacy 110 lm/W (120°, 3000K) Optics 120°, 60°x10° Finishes Stainless Steel, Corian Fixture Dimensions Ø7.48" x 8.31" h Cutout Dimensions 11.61" x 4.92" Fixture Weight 7.28 lbs LED Source 8 SMD 3535 SHINEON (static white) Working Temp -20° / +50° IP Rating IP68	Power Supply					
CCI Tunable White (2700K-4600K), RGBW CRI 80 Delivered Lumens 2200 lm (120°, 3000K) Efficacy 110 lm/W (120°, 3000K) Optics 120°, 60°x10° Finishes Stainless Steel, Corian Fixture Dimensions Ø7.48" x 8.31" h Cutout Dimensions 11.61" x 4.92" Fixture Weight 7.28 lbs LED Source 8 SMD 3535 SHINEON (static white) Working Temp -20° / +50° IP Rating IP68	Construction					
Delivered Lumens 2200 lm (120°, 3000K) Efficacy 110 lm/W (120°, 3000K) Optics 120°, 60°x10° Finishes Stainless Steel, Corian Fixture Dimensions Ø7.48" x 8.31" h Cutout Dimensions 11.61" x 4.92" Fixture Weight 7.28 lbs LED Source 8 SMD 3535 SHINEON (static white) Working Temp -20° / +50° IP Rating IP68	ССТ					
Efficacy 110 lm/W (120°, 3000K) Optics 120°, 60°x10° Finishes Stainless Steel, Corian Fixture Dimensions Ø7.48" x 8.31" h Cutout Dimensions 11.61" x 4.92" Fixture Weight 7.28 lbs LED Source 8 SMD 3535 SHINEON (static white) Working Temp -20° / +50° IP Rating IP68	CRI	80				
Optics 120°, 60°x10° Finishes Stainless Steel, Corian Fixture Dimensions Ø7.48" x 8.31" h Cutout Dimensions 11.61" x 4.92" Fixture Weight 7.28 lbs LED Source 8 SMD 3535 SHINEON (static white) Working Temp -20° / +50° IP Rating IP68	Delivered Lumens	2200 lm (120°, 3000K)				
Finishes Stainless Steel, Corian Fixture Dimensions Ø7.48" x 8.31" h Cutout Dimensions 11.61" x 4.92" Fixture Weight 7.28 lbs LED Source 8 SMD 3535 SHINEON (static white) Working Temp -20° / +50° IP Rating IP68	Efficacy	110 lm/W (120°, 3000K)				
Fixture Dimensions Ø7.48" x 8.31" h Cutout Dimensions 11.61" x 4.92" Fixture Weight 7.28 lbs LED Source 8 SMD 3535 SHINEON (static white) Working Temp -20° / +50° IP Rating IP68	Optics	120°, 60°x10°				
Cutout Dimensions 11.61" x 4.92" Fixture Weight 7.28 lbs LED Source 8 SMD 3535 SHINEON (static white) Working Temp -20° / +50° IP Rating IP68	Finishes	Stainless Steel, Corian				
Fixture Weight 7.28 lbs LED Source 8 SMD 3535 SHINEON (static white) Working Temp -20° / +50° IP Rating IP68	Fixture Dimensions	Ø7.48" x 8.31" h				
LED Source 8 SMD 3535 SHINEON (static white) Working Temp -20° / +50° IP Rating IP68	Cutout Dimensions	11.61" x 4.92"				
Working Temp -20° / +50° IP Rating IP68	Fixture Weight	7.28 lbs				
IP Rating IP68	LED Source	8 SMD 3535 SHINEON (static white)				
•	Working Temp	-20° / +50°				
Warranty 5 Years	IP Rating	IP68				
	Warranty	5 Years				







ORDERING INFORMATION

Example: SQD.W.24.68.AS.US. Power Supplies ordered separately.

SQD		24	68		US
Model No.	ССТ	Power	IP Rating	Optic	
SQD	W - 3000K N - 4000K C - 5500K TW - Tunable Whtie (2800-4600K) RGBW - RGBW	24 - 24VDC	68 - IP68	FL - 120° AS - 60x10°	US

Job Name/Date: Fixture Type Designation:

P: 908-996-7710 F: 908-996-7042





datasheet

SUGGESTED POWER SUPPLIES

24VDC - Static, Tunable White or RGBW

Part Number	Description	Imm	# of Fixtures		
Part Number	Description	Input/Output	Static	Tunable	RGBW
FPV-100110024	ELV / TRIAC & 0-10V Dimming (100 to 0%)	120-277VAC to 24VDC, 96W, Class 2, NEMA 4	1-3	1-3	1-3
FPV-100000024	Non-Dim	120-277VAC to 24VDC, 100W, Class 2, NEMA 4	1-4	1-4	1-4
FPV-100100024	0-10V Dimming	120-277VAC to 24VDC, 100W, Class 2, NEMA 4	1-4	1-4	1-4
FPV-100EL0024	DMX / RDM (Field Addressable) / DALI	120-277VAC to 24VDC, 100W, Class 2, NEMA 4	1-4	1-4	1-4

For other power supply options consult factory.

ACCESSORIES - Installation



SQD-NCPVC Outer Case




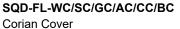
CA-68-2-1 Monochromatic - Reel of Cable

CA-68-4-1Tunable White - Reel of Cable

CA-68-5-1 RGBW - Reel of Cable

COVER COLORS







Job Name/Date: Fixture Type Designation:

P: 908-996-7710 F: 908-996-7042



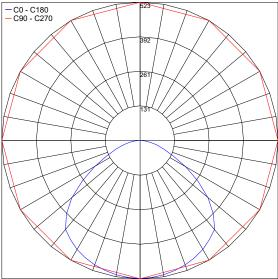


datasheet

PHOTOMETRIC DATA

Note: This photometry is 5500K

Maximum Candela = 522.5



PHOTOMETRIC FILENAME : SQUID 55K 120°_SQD-C.24.68.FL.IES

Job Name/Date:

Fixture Type Designation: