

# designplan®

## **Technical features**



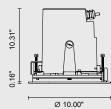






## Available on request







HOLE FOR RECESS

## CIELO MAXI COB

Diameter 10.0" ceiling-recessed luminaire for outdoor installation, phosphochromatized and polyester powder coated die-cast copper-free aluminum body and stainless steel AISI 316L frame, tempered safety glass, molded silicone gasket. Light source tilt system +/- 15deg from outside. Built-in LED driver xx V 50-60Hz, with 1 CREE CXB2540 LED. IP67 rating.

light source	light bea options	m	lumen output (lm)	lumin. efficacy (lm/w)
2700°K warm-white				
cob led	1.	4°	2,960	92.50
cob led	3	5°	2,940	91.88
cob led	5	5°	2,920	91.25
3000°K warm-white				
cob led	<b>V</b> 1-	4°	2,970	92.81
cob led	3	5°	2,950	92.19
cob led	5	5°	2,930	91.56
4000°K neutral-white				_
cob led	1-	4°	2,990	93.44
cob led	3	5°	2,970	92.81
cob led	5	5°	2,950	92.19

## Finish color options:



Stainless Steel

## **ACCESSORIES**



AC119 HONEYCOMB LOUVER FOR CIELO MAXI

## **Technical data**

32 WATT
IP67
IK10
high corrosion resistance die-cast copper-free aluminum
Stainless steel AISI 316L
polyester powder coating with phosphocromating pre-finish
Nr. 1 CREE CXB2540 COB LED
Stainless steel
Electrical power supply 120VAC 50/60Hz built in
Silicone rubber
Tempered
M20
3.28' neoprene power cable included
12.57 lbs





## designplan®

## **Technical features**



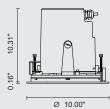






## Available on request







HOLE FOR RECESS

### 701312F

## **CIELO MAXI HP**

Diameter 10.0" ceiling-recessed luminaire for outdoor installation, phosphochromatized and polyester powder coated die-cast copper-free aluminum body and stainless steel AISI 316L frame, tempered safety glass, molded silicone gasket. Light source tilt system  $\pm$ 15deg from outside. Built-in LED driver, with 4 x CREE "XHP50.2" LED. IP67 rating.

light source	light b		lumen output (lm)	lumin. efficacy (lm/w)	
2700°K warm-white					
high-power led		4°	3,296	96.94	
high-power led		10°	3,268	96.12	
high-power led	V	28°	3,239	95.26	
3000°K warm-white					
high-power led		4°	3,325	97.79	
high-power led		10°	3,296	96.94	
high-power led	V	28°	3,268	96.12	
4000°K neutral-white					
high-power led		4°	3,353	98.62	
high-power led		10°	3,325	97.79	
high-power led	V	28°	3,296	96.94	

## Finish color options:



Stainless Steel

## **ACCESSORIES**



AC119 HONEYCOMB LOUVER FOR CIELO MAXI

## Technical data

Wattage	34 WATT
IP Rating	IP67
IK Rating	IK10
Material	high corrosion resistance die-cast copper-free aluminum
Trim	Stainless steel AISI 316L
Coating	polyester powder coating with phosphocromating pre-finish
Light Source	Nr. 4 CREE XHP50.2 LED
Screws	Stainless steel
Transformer	Electrical power supply 120VAC 50/60Hz built in
Gasket	Silicone rubber
Glass	Tempered
Cable gland	M20
Power cable	3.28' neoprene power cable included
Gross weight	12.57 lbs







Diameter 10.00" ceiling-recessed luminaire for outdoor installation, phosphochromatised and polyester powder coated die-cast copper-free aluminium body and stainless steel AISI 316L frame, tempered safety glass, moulded silicone gasket. Light source tilt system +/- 15deg from outside. Built-in LED driver, DMX interface integrated; with 6 x CREE "XML" RGBW LED. IP67 rating.

light source	light beam options		lumen output (lm)	lumin. efficacy (lm/w)
RGBW				
high-power led	12	<u>2</u> °	1,000	35.71
high-power led	2	5°	992	35.43
high-power led	3	5°	981	35.04

### Finish color options:



Stainless Steel

## **ACCESSORIES**



AC119 HONEYCOMB LOUVER FOR CIELO MAXI

# designplan@

### **Technical Features**



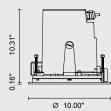






## Available on request







HOLE FOR RECESS

### **Technical data**

Wattage	28 WATT
IP Rating	IP67
IK Rating	IK10
Material	high corrosion resistance die-cast copper-free aluminum
Trim	Stainless steel AISI 316L
Coating	polyester powder coating with phosphocromating pre-finish
Light Source	Nr. 6 CREE "XML" RGBW LED
Screws	Stainless steel
Remote driver	Constant voltage 24VDC remote driver needed
DMX	DMX interface integrated
Gasket	Silicone rubber
Glass	Tempered
Cable gland	M20 + PG9
Power cable	3.28' neoprene power cable included
DMX cable	DMX IN cable included
Gross weight	12.57 lbs





## designplan®

## **Technical features**



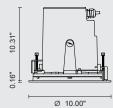






## Available on request







HOLE FOR RECESS

Diameter 10.0" ceiling-recessed luminaire for outdoor installation, phosphochromatised and polyester powder coated die-cast copper-free aluminium body and stainless steel AISI 316L frame, tempered safety glass, moulded silicone gasket. Built-in LED driver 24VDC 50-60Hz, with 66 x mid-power SAMSUNG 2835 LED. IP67 rating.

## **Technical data**

Wattage	24 WATT
IP Rating	IP67
IK Rating	IK10
Material	high corrosion resistance die-cast copper-free aluminum
Trim	Stainless steel AISI 316L
Coating	polyester powder coating with phosphocromating pre-finish
Light Source	Nr. 66 x mid-power SAMSUNG 2835 LED
Screws	Stainless steel
Transformer	Electrical power supply 24VDC 50/60Hz built-in
Gasket	Silicone rubber
Glass	Tempered
Cable gland	M20
Power cable	3.28' neoprene power cable included
Gross weight	12.57 lbs

light source	light beam options	lumen output (lm)	lumin. efficacy (lm/w)
2700°K warm-white			
mid-power led	WALL-WASHER	1,800	75.00
3000°K warm-white			
mid-power led	WALL-WASHER	1,880	78.33
4000°K neutral-white			
mid-power led	WALL-WASHER	1,960	81.67

## Finish color options:



Stainless Steel

