

CIELO MEDIUM COB

Diameter 8.62" ceiling-recessed luminaire for outdoor installation, phosphochromatized and polyester powder coated die-cast copper-free aluminum body and stainless steel AISI 316L frame, tempered safety glass, molded silicone gasket. Light source tilt system +/- 15deg from outside. Built-in LED driver 50-60Hz, with 1 CREE CXB1512 LED. IP67 rating.

light source	light beam options	lumen output (lm)	lumin. efficacy (lm/w)
2700°K warm-white			
cob led	14°	1,050	80.77
cob led	35°	1,000	76.93
cob led	55°	980	75.38
3000°K warm-white			
cob led	14°	1,099	84.54
cob led		1,079	83.00
cob led	55°	1,057	81.31
4000°K neutral-white			
cob led	14°	1,133	87.15
cob led		1,113	85.62
cob led	55°	1,090	83.85

Finish color options:

Stainless Steel

ACCESSORIES



AC118 HONEYCOMB LOUVER FOR CIELO MEDIUM

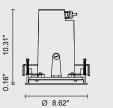
designplan@

Technical features



Available on request





Ø 8.27" HOLE FOR RECESS

Wattage	13 WATT
IP Rating	IP67
IK Rating	IK10
Material	high corrosion resistance die-cast copper-free aluminum
Trim	Stainless steel AISI 316L
Coating	polyester powder coating with phosphocromating pre-finish
Light Source	Nr. 1 CREE CXB1512 LED
Screws	Stainless steel
Transformer	Electrical power supply 120VAC 50/60Hz built in
Gasket	Silicone rubber
Glass	Tempered
Cable gland	M20
Power cable	3.28' neoprene power cable included
Gross weight	10.36 lbs





CIELO MEDIUM HP

Diameter 8.62" ceiling-recessed luminaire for outdoor installation, phospho-chromatized and polyester powder coated die-cast copper-free aluminum body and stainless steel AISI 316L frame, tempered safety glass, molded silicone gasket. Light source tilt system +/- 15deg from outside. Built-in LED driver, with 3 x CREE "XHP35" LED. IP67 rating.

light source	light beam options	lumen output (lm)	lumin. efficacy (lm/w)
2700°K warm-white			
high-power led	4°	1,809	90.45
high-power led	10°	1,733	86.65
high-power led	28°	1,679	83.95
3000°K warm-white			
high-power led	4°	1,863	93.15
high-power led	10°	1,787	89.35
high-power led	28°	1,733	86.65
4000°K neutral-white			
high-power led	4°	1,898	94.90
high-power led	10°	1,825	91.25
high-power led	28°	1,771	88.55

Finish color options:

Stainless Steel

ACCESSORIES



AC118 HONEYCOMB LOUVER FOR CIELO MEDIUM

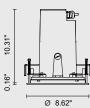
designplan

Technical features



Available on request





Ø 8.27" HOLE FOR RECESS

Wattage	20 WATT
IP Rating	IP67
IK Rating	IK10
Material	high corrosion resistance die-cast copper-free aluminum
Trim	Stainless steel AISI 316L
Coating	polyester powder coating with phosphocromating pre-finish
Light Source	Nr. 3 CREE XHP35 LED
Screws	Stainless steel
Transformer	Electrical power supply 120VAC 50/60Hz built in
Gasket	Silicone rubber
Glass	Tempered
Cable gland	M20
Power cable	3.28' neoprene power cable included
Gross weight	10.36 lbs





CIELO MEDIUM HP DMX RGBW

Diameter 8.62" ceiling-recessed luminaire for outdoor installation, phospho-chromatized and polyester powder coated die-cast copper-free aluminum body and stainless steel AISI 316L frame, tempered safety glass, molded silicone gasket. Light source tilt system +/-15deg from outside. Built-in LED driver, DMX interface integrated; with 3 x CREE "XML" RGBW LED. IP67 rating.

light source	light beam options	lumen output (lm)	lumin. efficacy (lm/w)
RGBW			
high-power led	12°	480	34.28
high-power led	25°	456	32.58
high-power led	35°	435	31.07

Finish color options:

Stainless Steel

ACCESSORIES



AC118 HONEYCOMB LOUVER FOR CIELO MEDIUM

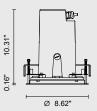
designplan

Technical features



Avaiiable on request





Ø 8.27" HOLE FOR RECESS

recinical data	1
Wattage	14 WATT
IP Rating	IP67
IK Rating	IK10
Material	high corrosion resistance die-cast copper-free aluminum
Trim	Stainless steel AISI 316L
Coating	polyester powder coating with phosphocromating pre-finish
Light Source	Nr. 1 CREE "XML" RGBW LED
Screws	Stainless steel
Transformer	Electronic power supply 120VAC 50/60Hz built-in
DMX	DMX interface integrated
Gasket	Silicone rubber
Glass	Tempered
Cable gland	M20 + PG9
Power cable	3.28' neoprene power cable included
DMX cable	DMX IN cable included
Gross weight	10.36 lbs







Diameter 8.62" ceiling-recessed luminaire for outdoor installation, phosphochromatized and polyester powder coated die-cast copper-free aluminum body and stainless steel AISI 316L frame, tempered safety glass, molded silicone gasket. Built-in LED driver 50-60Hz, , with 32 x mid-power SAMSUNG 2835 LED. IP67 rating.

light source	light beam options	lumen output (lm)	lumin. efficacy (lm/w)
2700°K warm-white			
mid-power led	WALL-WASHER	900	69.23
3000°K warm-white			
mid-power led	WALL-WASHER	940	72.31
4000°K neutral-white			
mid-power led	WALL-WASHER	980	75.38

Finish color options:

Stainless Steel

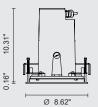


Technical features



Available on request







Wattage	13 WATT
IP Rating	IP67
IK Rating	IK10
Material	high corrosion resistance die-cast copper-free aluminum
Trim	Stainless steel AISI 316L
Coating	polyester powder coating with phosphocromating pre-finish
Light Source	Nr. 32 x mid-power SAMSUNG 2835 LED
Screws	Stainless steel
Transformer	Electrical power supply 120VAC 50/60Hz built-in
Gasket	Silicone rubber
Glass	Tempered
Cable gland	M20
Power cable	3.28' neoprene power cable included
Gross weight	10.36 lbs

