# EASY LINE - Clear LL28

EASY LINE is a vertical, bendable LED strip that is IP65-IP68 rated ideal for fountains or swimming pools for panel installation in reinforced concrete with tiles or pool liner. It is available in Transparent, Frost, Clear or Total Light with static white, tunable white or RGB, and guarantees protection against UV rays and the corrosive action of salt and sodium hypochlorite. EASY LINE Clear has a white outercasing. **Not cuttable in the field.** 

# **TECHNICAL DATA**

| Wattage            | 11W / 3.28 ft (1 m)                           |                         |  |
|--------------------|---|-------------------------|--|
| Power Supply       | Remote Fountain/Pool Ap                       |                         |  |
|                    | Power Supply, not include                     | ed. See page 2.         |  |
| Construction       | Body: Transparent Resin                       |                         |  |
|                    | Outercase: White PVC                          |                         |  |
| ССТ                | 3750K, 4300K, 4400K (1                        | ,                       |  |
|                    | Single Colors: Red, Gree                      | n, Blue, Amber          |  |
| CRI                | 85  |                         |  |
| Delivered Lumens   | 1065 lm / 3.28' (3750K)                       | 1025 lm / 3.28' (4400K) |  |
|                    | 1010 lm / 3.28' (4300K)                       |                         |  |
| Efficacy           | 96.8 lm/W (3750K)                             | 93.2 lm/W (4400K)       |  |
|                    | 91.8 lm/W (4300K)                             |                         |  |
| Nanoscale          | Red: 625 nm                                   | Blue: 465 nm            |  |
|                    | Green: 525 nm                                 | Amber: 590 nm           |  |
| Optics             | 120°  |                         |  |
| Fixture Dimensions | 0.37" w x 0.26" h x Variou                    | s Lengths               |  |
| Bend Radius        | 2.36"   |                         |  |
| LED Source         | SMD 3014                                      |                         |  |
| LED Spacing        | 108 LED per 3.28 ft (1 m), 0.36" between LEDs |                         |  |
| Lumen Maintenance  | L80, B10>50,000 hrs                           |                         |  |
| Color Consistency  | 2-3-Step MacAdam                              |                         |  |
| Operating Temp.    | -22°F to 131°F                                |                         |  |
| IP Rating          | IP65 / IP68                                   |                         |  |
|                    |   |                         |  |

# designplan®



Fixture Dimensions





# NOT CUTTABLE IN THE FIELD

MUST USE SUITABLE APPROVED FOUNTAIN & SWIMMING POOL POWER SUPPLY WHICH IS REMOTELY MOUNTED

# **ORDERING INFORMATION**

Example: LL28E-N.24.68.C.X.US Power Supplies / Accessories ordered separately.

| LL28E  | -                                   |   | . 24              |                                      | _ C       |   | US |
|--|-------------------------------------|---|-------------------|--------------------------------------|-----------|---|----|
| Model No.  | ССТ                                 |   | Power             | <b>IP Rating</b>                     |           | Cable Exit  |    |
| LL28E - 108 LED / 3.28' (1 m)<br>NOTE: Available in<br>lengths up to 75 feet.<br>Please specify length<br>when ordering. | V - 3750K<br>W - 4300K<br>N - 4400K | R - Red<br>G - Green<br>B - Blue<br>A - Amber | <b>24</b> - 24VDC | <b>65</b> - IP65<br><b>68</b> - IP68 | C - Clear | X - End Feed<br>Z - Back Feed<br><u>NOTE:</u> Back Feed<br>(Z) only available<br>on IP65 versions | US |
| Job Name/Date:   |                                     |   |                   | Fixture Type Des                     | ignation: |   |    |

sales@designplan.com www.designplan.com **79 Trenton Avenue, Frenchtown NJ 08825** © Copyright 2024 Designplan Lighting, Inc. Published: July 23, 2025 P: 908-996-7710 F: 908-996-7042 1 of 3

# EASY LINE - Clear LL28

designplan@

datasheet

### SUGGESTED POWER SUPPLIES

#### 24VDC - TO BE USED WITH FOUNTAIN / SWIMMING POOLS

| Part Number   | Description                             | Input/Output                               | # of Fixtures |
|---------------|---|--|---------------|
| FPV-100110024 | ELV / TRIAC & 0-10V Dimming (100 to 0%) | 120-277VAC to 24VDC, 100W, Class 2, NEMA 4 | 1-6           |
| FPV-10000024  | Non-Dim                                 | 120-277VAC to 24VDC, 100W, Class 2, NEMA 4 | 1-7           |
| FPV-100100024 | 0-10V Dimming (2 Channels)              | 120-277VAC to 24VDC, 100W, Class 2, NEMA 4 | 1-14          |

# SUGGESTED POWER SUPPLIES

#### 24VDC - TO BE USE FOR INDOOR/OUTDOOR USE - NOT Fountain / Swimming Pool

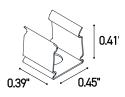
|                                       | Part Number Description |   | Input/Output                            | # of Fixtures |  |
|---------------------------------------|-------------------------|---|---|---------------|--|
| PPLT00690 ELV / TRIAC & 0-10V Dimming |                         | ELV / TRIAC & 0-10V Dimming                             | 120-277VAC to 24VDC, 40W, Class 2, IP67 | 1-2           |  |
|                                       | PPLT00543               | 0-10V Dimming to 15% (-40°C / -40°F cold weather start) | 120-277VAC to 24VDC, 100W, Class 2      | 1-7           |  |

#### Suggested Lutron Compatible - FOR INDOOR/OUTDOOR USE ONLY

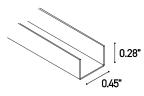
| Part<br>Number | Option         | Lutron<br>SKU | Dim<br>Range | Description  | Input/Output                       | # of<br>Fixtures |
|----------------|----------------|---------------|--------------|--|------------------------------------|------------------|
| PPLT00273      | L3DAE / L3DA3W | L3DA          | 100%-1%      | Hi-Lume <sup>™</sup> 1% EcoSystem <sup>™</sup> or 1% 3-Wire LED Driver | 120-277VAC to 24VDC, 40W, Class 2  | 1-2              |
| PPLT00530      | L3DAE / L3DA3W | L3DA          | 100%-1%      | Hi-Lume <sup>™</sup> 1% EcoSystem <sup>™</sup> or 1% 3-Wire LED Driver | 120-277VAC to 24VDC , 96W, Class 2 | 1-6              |

For other power supply options consult factory.

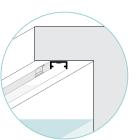
## **ACCESSORIES - Installation**



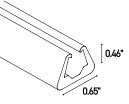
CLIP-AC-9.5x6.5-AC Harmonic steel clips



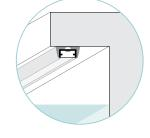
PRO-AL-9.5x6.5-AL Rigid Aluminum Outercase L=9.84'





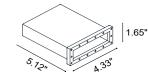


**OUT-S-9.5x6.5.F/W** Flexible Silicone Outercase L=16.4"





CLIP-S-9.5x6.5.F/W Silicone Clip



CABLE-BOX Cable box

Fixture Type Designation:

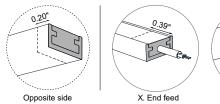
Job Name/Date:

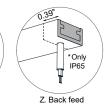
sales@designplan.com www.designplan.com **79 Trenton Avenue, Frenchtown NJ 08825** © Copyright 2024 Designplan Lighting, Inc. Published: July 23, 2025 P: 908-996-7710 F: 908-996-7042 2 of 3



datasheet

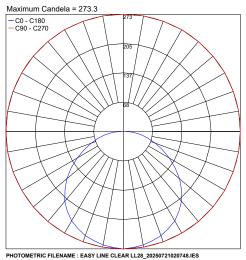
# POWER CABLE EXIT / AREA WITH REDUCED LIGHT





# PHOTOMETRIC DATA

3000K



Job Name/Date:

Fixture Type Designation:

sales@designplan.com www.designplan.com **79 Trenton Avenue, Frenchtown NJ 08825** © Copyright 2024 Designplan Lighting, Inc. Published: July 23, 2025 P: 908-996-7710 F: 908-996-7042 3 of 3