# EASY LINE - Frost LL28

EASY LINE is a vertical, bendable LED strip that is IP65-IP68 rated ideal for fountains or swimming pools for panel installation in reinforced concrete with tiles or pool liner. It is available in Transparent, Frost, Clear or Total Light with static white, tunable white or RGB, and guarantees protection against UV rays and the corrosive action of salt and sodium hypochlorite. EASY LINE Frost has opal resin with a white outercasing. **Not cuttable in the field.** 

# **TECHNICAL DATA**

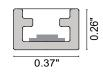
Wattage	11W / 3.28 ft (1 m)		
Power Supply	Remote Fountain/Pool Approved 24VDC Power Supply, not included. See page 2.		
Construction	Body: Opal Polyurethane Resin Outercase: White PVC		
ССТ	2850K, 3250K, 4450K, 5550K (108 LED / 3.28') Single Colors: Red, Green, Blue, Amber		
CRI	85		
Delivered Lumens	750 lm / 3.28' (2850K) 830 lm / 3.28' (3250K)	850 lm / 3.28' (4450K) 730 lm / 3.28' (5550K)	
Efficacy	68.2 lm/W (2850K) 75.5 lm/W (3250K)	77.3 lm/W (4450K) 66.4 lm/W (5550K)	
Nanoscale	Red: 625 nm Green: 525 nm	Blue: 465 nm Amber: 590 nm	
Optics	120°		
Fixture Dimensions	0.37" w x 0.26" h x Various Lengths		
LED Source	SMD 3030		
LED Spacing	108 LED per 3.28 ft (1 m), 0.36" between LEDs		
Lumen Maintenance	L80,B10>50,000 hrs		
Color Consistency	2-3-Step MacAdam		
Operating Temp.	-22°F to 131°F		
IP Rating	IP65 / IP68		

# designplan®

datasheet



**Fixture Dimensions** 





### NOT CUTTABLE IN THE FIELD

## **ORDERING INFORMATION**

Example: LL28-N.24.68.F.US. Power Supplies / Accessories ordered separately.

LL28	-		_ 24	•	. <b>F</b>	. US
Model No.	ССТ		Power	IP Rating		
LL28 - 108 LED / 3.28' (1 m)	<b>V</b> - 2850K	<b>R</b> - Red	<b>24</b> - 24VDC	<b>65</b> - IP65	F - Frost	US
	<b>W</b> - 3250K	<b>G</b> - Green		<b>68</b> - IP68		
	<b>N</b> - 4450K	B - Blue				
	<b>C</b> - 5550K	A - Amber				

Job Name/Date:

Fixture Type Designation:

sales@designplan.com www.designplan.com **79 Trenton Avenue, Frenchtown NJ 08825** © Copyright 2024 Designplan Lighting, Inc. Published: September 30, 2024 P: 908-996-7710 F: 908-996-7042 1 of 3

# EASY LINE - Frost LL28



datasheet

#### SUGGESTED POWER SUPPLIES

24VDC

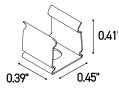
Part Number	Description	Input/Output	# of Fixtures
PPLT00056	Non-Dim	120-277VAC to 24VDC, 26W, Class 2, IP66	1-1
PPLT00690	ELV / TRIAC & 0-10V Dimming	120-277VAC to 24VDC, 40W, Class 2, IP67	1-2
PPLT00284	Non-Dim	120-277VAC to 24VDC, 100W, Class 2, DAMP	1-7
PPLT00543	0-10V Dimming to 15% (-40°C / -40°F cold weather start)	120-277VAC to 24VDC, 100W, Class 2	1-7

#### Suggested Lutron Compatible

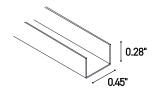
Part Number	Option	Lutron SKU	Dim Range	Description Input/Output		# of Fixtures
PPLT00273	L3DAE / L3DA3W	L3DA	100%-1%	Hi-Lume <sup>™</sup> 1% EcoSystem <sup>™</sup> or 1% 3-Wire LED Driver	120-277VAC to 24VDC, 40W, Class 2	1-2
PPLT00530	L3DAE / L3DA3W	L3DA	100%-1%	Hi-Lume <sup>™</sup> 1% EcoSystem <sup>™</sup> or 1% 3-Wire LED Driver	120-277VAC to 24VDC , 96W, Class 2	1-6

For other power supply options consult factory.

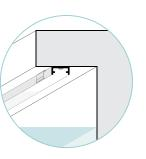
#### **ACCESSORIES - Installation**

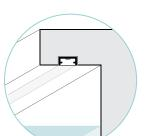


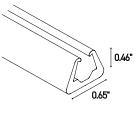
CLIP-AC-9.5x6.5-AC Harmonic steel clips



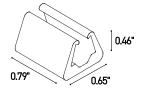
**PRO-AL-9.5x6.5-AL** Rigid Aluminum Outercase L=9.84'



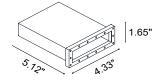








CLIP-S-9.5x6.5.F/W Silicone Clip



CABLE-BOX Cable box

Job Name/Date:

Fixture Type Designation:

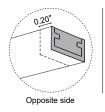
sales@designplan.com www.designplan.com **79 Trenton Avenue, Frenchtown NJ 08825** © Copyright 2024 Designplan Lighting, Inc. Published: September 30, 2024

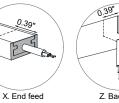
# **EASY LINE - Frost LL28**



datasheet

### **POWER CABLE EXIT / AREA WITH REDUCED LIGHT**





\* Only IP65 Ţ Z. Back feed

## CONNECTORS



THB.381.A2A.R Micro plug and socket connector. 2PIN. male+female. IP68. Ø0.55" x 3.54". Compatible for all models except RGB, RGBW and Tunable white.



THB.402.D4A.R Connector type "T". 4PIN. IP68. Ø1.26" x 3.58" x 4.76". Compatible for all models except RGBW.



THB.392.A4A Connector type "H". 4PIN. IP68. Ø1.10" x 2.13" x 3.15". Compatible for all models except RGBW.

Job Name/Date:



THB.387.A4A.L.R Micro plug and socket connector. 4PIN. male+female. IP68. Ø0.91" x 4.45". Compatible for all models except RGBW.



THB.209.A4A Junction box type "H". 4PIN. IP68. 4.25" x 2.56" x 1.10". Compatible for all models except RGBW.



THB.390.C1A Connector type "T". 3PIN. IP68. Ø1.26" x 3.62"x 2.87". Compatible for all models except RGB and RGBW.

Fixture Type Designation:



THB.391.A4A.L.R Mini In-line circular joint connector. 4PIN. male+female. IP68. Ø0.91" x 3.74". Compatible for all models except RGBW.



THB.399.D4E Connector type "Y". 4PIN. IP68. Ø1.26" x 2.48" x 7.09". Compatible for all models except RGBW.

sales@designplan.com www.designplan.com

79 Trenton Avenue, Frenchtown NJ 08825 © Copyright 2024 Designplan Lighting, Inc. Published: September 30, 2024