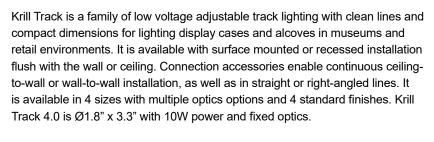
KRILL TRACK 4.0



datasheet

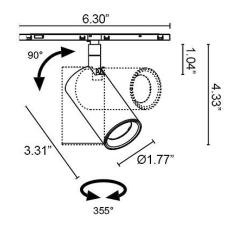


TECHNICAL DATA

Wattage / Voltage	10W Head 48V DC to DC Driver included in Track Adapter			
Power Supply	Remote 48VDC power supply, not included.			
Dimming	DALI-2 (requires a DALI Master Controller) ON/OFF			
Construction	Body: Anticorodal Aluminum Joint: Brass Adapter: Polyamide			
CCT	2700K, 3000K, 4000K			
CRI	>90			
Delivered Lumens	725 lm (3000K, 48°)			
Efficacy	72.5 lm/W (3000K, 48°)			
Optics	6 Standard (see below), 8° available on request			
Finishes	Track Head: Antique Bronze, Black, Rose Gold, White Track: Black, White available on request			
Fixture Dimensions	6.30" l x Ø1.77" w x 3.31" h			
Fixture Weight	0.71 lbs			
LED Source	1 COB LED			
Lumen Maintenance	L90, B10 >60,000hrs (Ta 25°C)			
Color Consistency	2-Step MacAdam			
Operating Temp.	32°F – +95°F			
IP Rating	IP40			



Fixture Dimensions



ORDERING INFORMATION

Example: KT40401D00F0SZ. Power Supplies / Accessories / Track ordered separately.

KT4040					
Model No.	Dimming	ССТ	Optic		Finish
KT4040	1D00 - DALI-2 1000 - On/Off	F - 2700K 5 - 3000K 9 - 4000K	0S - 14° 0M - 23° 0L - 36° 8° available of	0K - 48° 0W - 21°x 55° 0X - 55°x 21° on request	Z - Antique BronzeN - BlackY - Rose GoldB - White

Fixture Type Designation:

Job Name/Date:

datasheet

ACCESSORIES - Required for Installation unless 48V Track already installed

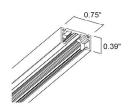


BE0030005 Recessed Track 3.28' (1 m)

BE0030004 Recessed Track 6.56' (2 m)



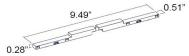
BE0030012 Surface-mounted Track 3.28' (1 m)



BE0030025 Surface-mounted Track 6.56' (2 m)

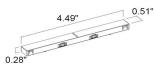
ACCESSORIES - Connectors





0.28"





BE0031008 Flexible Connector





Straight Connector

BE0030026

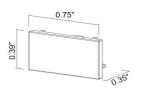


BE0031009 Vertical Connector - Ceiling-Wall

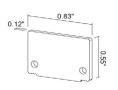
BE003100A Horizontal Connector

ACCESSORIES - End Caps









BE00310N0 End Cap - Surface-mounted track

BE0031003

End cap - Recessed track

SUGGESTED POWER SUPPLIES for 48V TRACK

48VDC

Part Number	Description	Input/Output	# of Fixtures
PPLT00568	Non-Dim	120-277VAC to 48VDC, 36W, Class 2	1-2
PPLT00576	Non-Dim	120-277VAC to 48VDC, 60W, Class 2	1-4
PPLT00577	Non Dim	120-277VAC to 48VDC, 96W, Class 2	1-7

For other power supply options consult factory.

Job Name/Date:

Fixture Type Designation:

P: 908-996-7710 F: 908-996-7042

2 of 4

datasheet

ACCESSORIES - Connector Covers

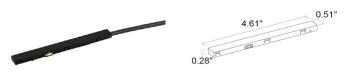


BE0031006Vertical L-shaped Connector Cover Surface-mounted track



BE0031007 Horizontal L-shaped Connector Cover Surface-mounted track

ACCESSORIES - Connector Covers



BE003100BConcealable Power Supply End Cap



BE003TE20Power Supply End Cap



ACCESSORIES - Track Covers



BE0032005Black Cover for Track - Surface-mounted 9.84' (3 m)



BE0032006Black Cover for Track - Recessed 9.84' (3 m)

Job Name/Date: Fixture Type Designation:

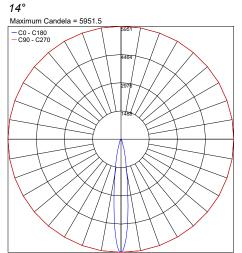
P: 908-996-7710 F: 908-996-7042

KRILL TRACK 4.0

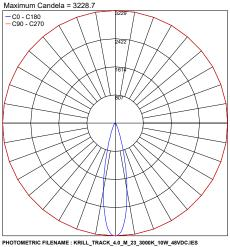


datasheet

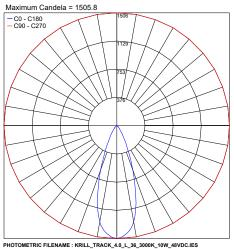
PHOTOMETRIC DATA - Note: All photometric data is 3000K



23°



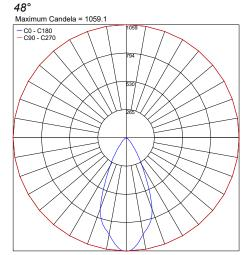
36°

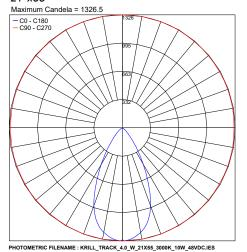


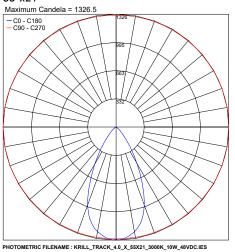
PHOTOMETRIC FILENAME: KRILL_TRACK_4.0_S_14_3000K_10W_48VDC.IES

21°x55°

55°x21°

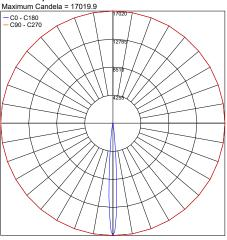






PHOTOMETRIC FILENAME : KRILL_TRACK_4.0_K_48_3000K_10W_48VDC.IES

8° on request



PHOTOMETRIC FILENAME: KRILL_TRACK_4.0_V_8_3000K_10W_48VDC.IES Job Name/Date:

Fixture Type Designation:

P: 908-996-7710 F: 908-996-7042

4 of 4