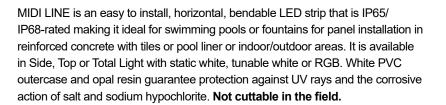
MIDI LINE - Top Light LLRGB4



datasheet



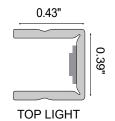
(H) UL 676



TECHNICAL DATA

I ECHNICAL DATA				
Wattage	15W / 3.28 ft (1 m)			
Power Supply	Remote Fountain/Pool Approved 24VDC			
	Power Supply, not included. See page 2.			
Construction	Body: Polyurethane Resin			
	Outercase: White, Black, or RAL Color PVC			
ССТ	RGB (96 LED / 3.28')			
CRI	80			
Delivered Lumens	370 lm / 3.28'			
Efficacy	24.7 lm/W			
Optics	120°			
Fixture Dimensions	0.43" w x 0.39" h x Various Lengths			
LED Source	SMD 5050			
LED Spacing	96 LED per 3.28 ft (1 m), 0.43" between LEDs			
Lumen Maintenance	50,000 hrs			
Color Consistency	3-Step MacAdam			
Operating Temp.	-22°F to 131°F			
IP Rating	IP65 / IP68			

Fixture Dimensions



NOT CUTTABLE IN THE FIELD

ORDERING INFORMATION

Example: LLRGB4-24.68.MD.US Power Supplies / Accessories ordered separately.

LLRGB4	- 24		. MD	. US
Model No.	Power	IP Rating		
LLRGB4 - 120 LED / 3.28' (1 m)	24 - 24VDC	65 - IP65 68 - IP68	MD	US

Job Name/Date:

Fixture Type Designation:



datasheet

SUGGESTED POWER SUPPLIES

24VDC - TO BE USED WITH FOUNTAIN / SWIMMING POOLS

Part Number Description		Input/Output	# of Fixtures
FPV-100EL0024	DMX/RDM(Field Addressable)/Dali, 4 Channels	120-277VAC to 24VDC, 100W, Class 2, NEMA 4	1-5

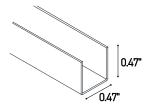
SUGGESTED POWER SUPPLIES

24VDC - TO BE USE FOR INDOOR/OUTDOOR USE - NOT Fountain / Swimming Pool

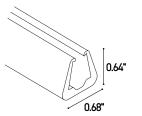
Part Number	Description	Input/Output	# of Fixtures
PPLT00288-P24	DMX/RDM(Field Addressable)/Dali, 4 Channels	120-277VAC to 24VDC, 100W, Class 2, DRY	1-5

For other power supply options consult factory.

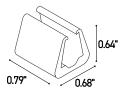
ACCESSORIES - Installation



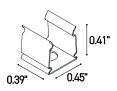
PRO-AL-10x11-AL Rigid Aluminum Outercase L=9.84'



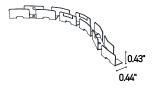
OUT-S-10x11.F/W Flexible Sylicone Outercase Max L=32.81'



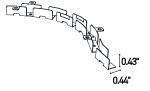
CLIP-S-10x11.F/W Sylicone Clip



CLIP-AC-9.5x6.5-AC Harmonic Steel Clip

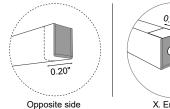


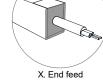
SNK-AC-10x11-AC Flexible Steel Profile L=3.28'

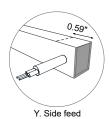


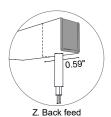
SNK2-AC-10x11-AC Flexible Steel Profile for Plasterboard L = 3.28'

POWER CABLE EXIT/AREA WITH REDUCED LIGHT









Job Name/Date:

Fixture Type Designation:

P: 908-996-7710 F: 908-996-7042

2 of 2